LOCATION MARKER FLOAT MANUAL

NORTHERN DIVER 600G LOCATION MARKER FLOAT MANUAL

OPERATIONAL INFORMATION

The Location Marker Float 600G can be quickly and easily deployed from the surface or underwater as a marker for lost items or to mark a location. The float sits high in the water and the strobe is easily seen at night and in any weather.

Features:

- Reusable, with 40m line length.
- High visibility strobe: Burn time 7 days+
- High visibility ABS yellow foam body

TO TURN THE STROBE ON - turn black toggle anticlockwise

TO TURN THE STROBE OFF - simply press down on the black toggle and turn clockwise


HOW TO CHANGE THE STROBE BATTERY

Please make sure you follow all the steps, taking extra notice of the battery position.


Step 1 – Make sure the arrow is pointing up (as shown below)



Step 2 – Using pliers pull the black arrow out completely



Step 3 – Turn the location marker so you are looking at the bottom, then use a long implament to push the light out (using a screw driver or something similar)



Step 4 – The light should pop loose and come apart from the Marker



Step 5 – Seperate the light from the Marker, setting aside the Marker



Step 6 - Unscrew the plastic cap




Step 7 - Remove the bulb, and replace the battery



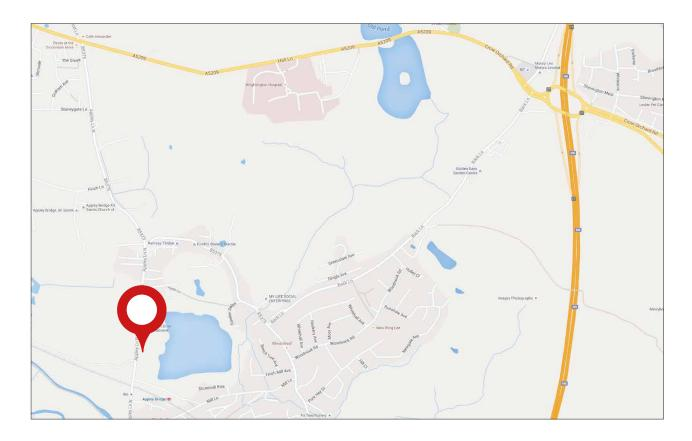
Step 8 – Once the battery has been replaced, reattach the bulb **IMPORTANT** - Make sure the metal plates align when slotting them back together



Repeat all the steps in reverse. Going from step 8 to the Step 1 –in order to put it back together, making sure that arrow is pointing down to lock the mechanism when finished.



Find us



We are happy to answer any questions you may have. We are located in Appley Bridge, Lancashire, UK - only 5 mins from the M6 motorway (J27). Manchester & Liverpool international airports are only 40 mins away. Wigan North Western rail station is 2 hrs & 3 mins from London Euston.

We are more than happy to collect clients and return them after their visit. Northern Diver International Ltd. East Quarry, Appley Lane North, Appley Bridge, Wigan, Lancashire, WN6 9AE, UK



Find Us Online.

View our extensive product range

www.ndiver.com





www.ndiver.com

Tel: +44 (0) 1257 25 44 44Email: info@ndiver.comEast Quarry, Appley Lane North, Appley Bridge, Wigan, Lancashire, WN6 9AE, UK